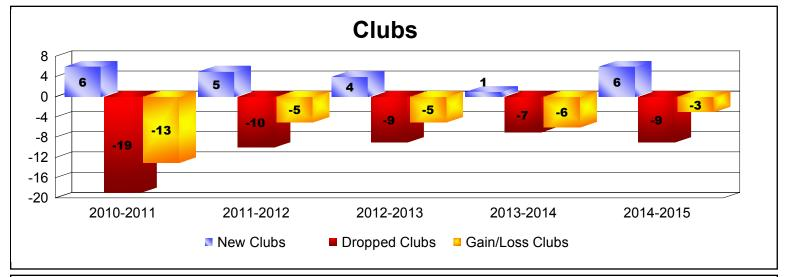
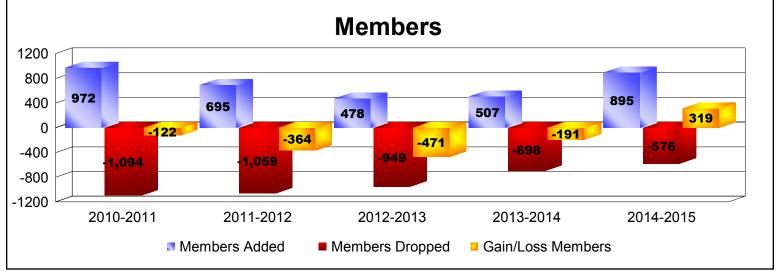
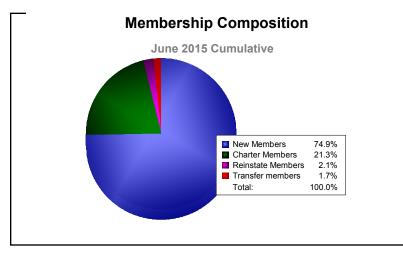
District 354 C

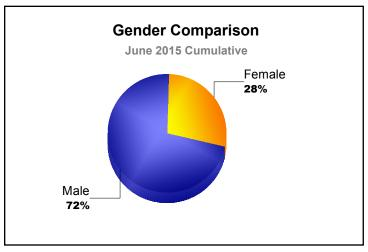
As of June 2015 Cumulative

Year	New Clubs	Dropped Clubs	Gain/ Loss Clubs	New Members	Charter Members	Reinstate Members	Transfer Members	Total Member Added	Total Members Dropped	Gain/ Loss Members
2010-2011	6	-19	-13	672	228	38	34	972	-1094	-122
2011-2012	5	-10	-5	452	195	39	9	695	-1059	-364
2012-2013	4	-9	-5	356	100	10	12	478	-949	-471
2013-2014	1	-7	-6	376	27	86	18	507	-698	-191
2014-2015	6	-9	-3	670	191	19	15	895	-576	319
Average	4	-11	-6	505	148	38	18	709	-875	-166









MBR0065 Page 1 of 1 7/23/2015 9:10:12AM